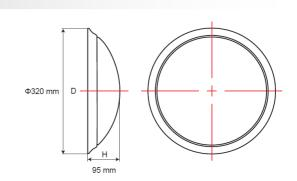




LED Ceiling Light (12W)



Dimension:



Model No.	LOK-CLCA12F8	LOK-CLWA12F8 100 ~ 240V	
Input Voltage	100 ~ 240V		
Rated Power	12 W±10%	12 W±10%	
Luminous Flux	1080 lm	1020 lm	
Luminous Efficiency	90 lm/W	85 lm/W	
Color Temp.	6000±500 K	3000±500 K 80 >0.9 120° 30000 hrs	
CRI Power Factor	80		
	>0.9		
Beam Angle	120°		
Life time	30000 hrs		
Dimensions	Ø 320X 95mm	Ø 320X 95mm	
Weight	650±20g	650±20g -20°C ~40°C Iron+ PC Cover	
Operating Temp.	-20°C ~40°C		
Material	Iron+ PC Cover		

Remarks

^{1.} The tolerance of luminous flux is $\pm 10\pm\%$.

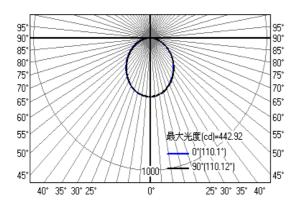
^{2.} The dimension tolerance is ±5 mm.

^{3.} The appearance and specifications of the product may be modified for improvement without notice.

^{4.}All parameters of products are based on the measurement of Laster Tech laboratory.

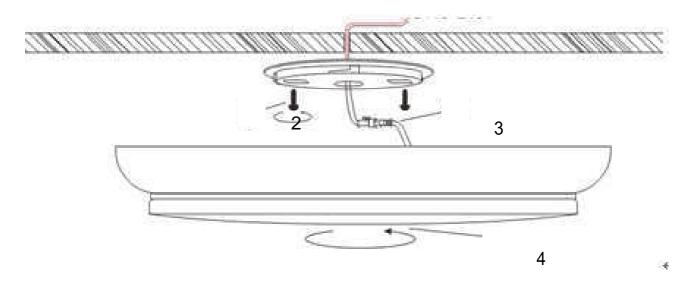


LUMINOUS INTENSITY DISTRIBUTION



	Lu		
1 m	441 lx	286 cm	286 cm
2 m	110 lx	573 cm	573 cm
3 m	49 lx	859 cm	859 cm
4 m	28 lx	1145 cm	1146 cm
5 m	18 lx	1432 cm	1432 cm
6 m	12 lx	1718 cm	1719 cm
7 m	9 lx	2004 cm	2005 cm
8 m	7 lx	2291 cm	2292 cm
9 m	5 lx	2577 cm	2578 cm
10 m	4 lx	2863 cm	2865 cm
	Spread: 110.1 d	leg. Horiz. Spread	l: 110.1 de

Installation Instruction



- 1. Turn off the power
- 2. Please fix the base on the stable and fixed ceiling, or it will fall or damage.
- 3. Please connect the input power carefully, incorrect connection will cause fire accident.
- 4. Keep the lamp body card slot match base card buckle, rotate from left to right, can be easily installed.
- 5. Please confirm if it installs correctly, then turn on.

Packing Info:

Model	Inner Box Size	Carton Size	Q'ty/CTN	GW./ CTN₽	ته
12W₽	325*97*325mm₽	515*340*345mm	5₽	5.2 KG₽	ته